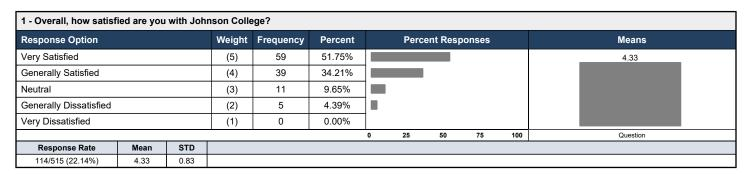
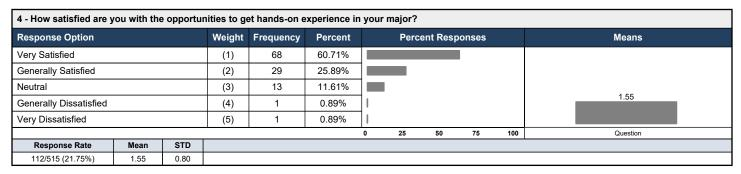
Johnson College

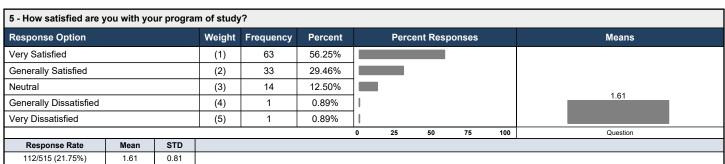
2022 Assessment Day - Program & Instruction



2 - Johnson College provides a supportive environment.											
Response Option			Weight	Frequency	Percent		Percent Responses				Means
Strongly Disagree			(1)	9	7.96%						3.27
Disagree			(2)	2	1.77%	ı					
Agree			(3)	52	46.02%						
Strongly Agree			(4)	50	44.25%						
						0	25	50	75	100	Question
Response Rate	Mean	STD									
113/515 (21.94%)	3.27	0.85									

3 - Would you encourage a high school senior with similar abilities, interests, and background as you, to attend Johnson College?											
Response Option			Weight	Frequency	Percent	Percent Responses					Means
Definitely would			(1)	67	59.82%				ı		
Probably would			(2)	22	19.64%						
Maybe Probably would not Definitely would not		(3)	17	15.18%						1.67	
		(4)	5	4.46%						1.67	
		(5)	1	0.89%	1						
						0	25	50	75	100	Question
Response Rate	Mean	STD									
112/515 (21.75%)	1.67	0.95									





Johnson College

2022 Assessment Day - Program & Instruction

Response Option			Weight	Frequency	Percent		Perc	ent Res	ponses		Means	
Strongly Agree			(1)	50	45.05%		_					
Agree			(2)	46	41.44%							
Neutral			(3)	11	9.91%						1.74	
Disagree		(4)	2	1.80%	ı					1.74		
Strongly Disagree		(5)	2	1.80%	ı							
						0	25	50	75	100	Question	
Response Rate	Mean	STD										
111/515 (21.55%)	1.74	0.85										

