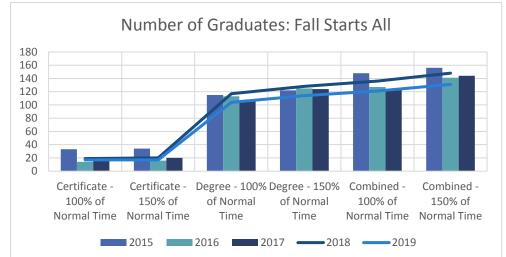
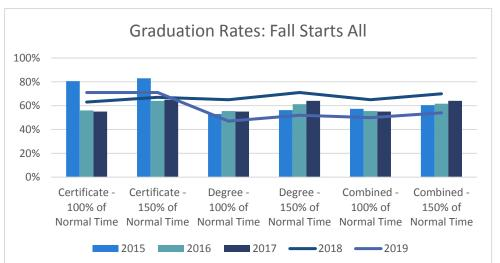
# Johnson College

# Fall Institutional Graduation Rates: Summary

#### **Fall Starts All**

	2015	2016	2017	2018	2019
Total Certificates	41	25	31	30	24
Total Degree	217	204	194	180	220
Total Starts	258	229	225	210	244

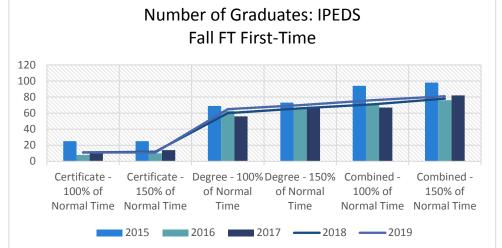




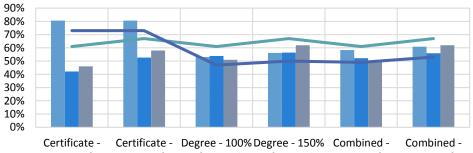
2015	2016	2017	2018	2019
33	14	17	19	17
34	16	20	20	17
115	113	106	117	104
122	125	124	128	114
148	127	123	136	121
156	141	144	148	131
2015	2016	2017	2018	2019
80%	56%	55%	63%	71%
83%	64%	65%	67%	71%
53%	55%	55%	65%	47%
56%	61%	64%	71%	52%
57%	55%	55%	65%	50%
60%	62%	64%	70%	54%
	33 34 115 122 148 156 <b>2015</b> 80% 83% 53% 53% 56% 57%	33 14   34 16   115 113   122 125   148 127   156 141   2015 2016   80% 56%   83% 64%   53% 55%   56% 61%   57% 55%	33   14   17     34   16   20     115   113   106     122   125   124     148   127   123     156   141   144     2015   2016   2017     80%   56%   55%     83%   64%   65%     53%   55%   55%     56%   61%   64%     57%   55%   55%	33   14   17   19     34   16   20   20     115   113   106   117     122   125   124   128     148   127   123   136     156   141   144   148     2015   2016   2017   2018     80%   56%   55%   63%     83%   64%   65%   67%     53%   55%   55%   65%     56%   61%   64%   71%     57%   55%   55%   65%

## **IPEDS Fall Full-time First-time**

Fiscal Year	2015	2016	2017	2018	2019
Total Certificates	31	19	24	18	15
Total Degree	130	117	109	98	139
Adjusted Cohort	161	136	133	116	154



## Graduation Rates: IPEDS Fall FT First-Time



100% of 150% of of Normal of Normal 100% of 150% of Normal Time Time Time Normal Time Normal Time Normal Time

2015 2016 2017 2018 2019

Number of Graduates	2015	2016	2017	2018	2019
Certificate - 100% of Normal Time	25	8	11	11	11
Certificate - 150% of Normal Time	25	10	14	12	11
Degree - 100% of Normal Time	69	63	56	60	65
Degree - <b>150%</b> of Normal Time	73	66	68	66	70
Combined - 100% of Normal Time	94	71	67	71	76
Combined - 150% of Normal Time	98	76	82	78	81
Graduation Rates	2015	2016	2017	2018	2019
Certificate - 100% of Normal Time	81%	42%	46%	61%	73%
Certificate - 150% of Normal Time	81%	53%	58%	67%	73%
Degree - 100% of Normal Time	53%	54%	51%	61%	47%
Degree - <b>150%</b> of Normal Time	56%	56%	62%	67%	50%
Combined - 100% of Normal Time	58%	52%	50%	61%	49%
Combined - 150% of Normal Time	61%	56%	62%	67%	53%