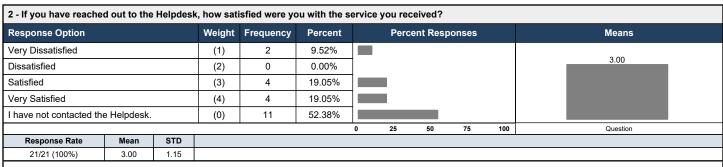
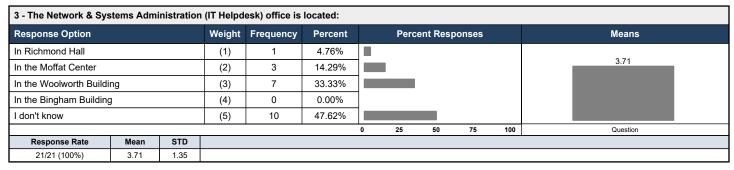
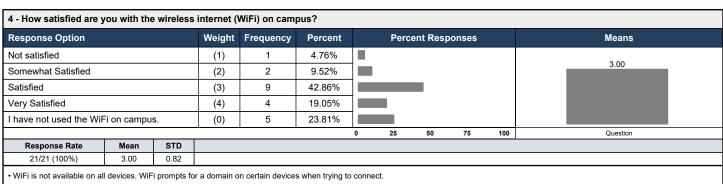
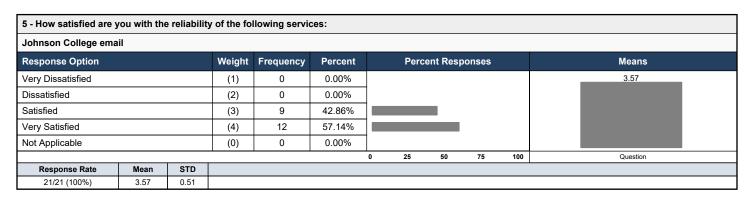
Response Option	Weight	Frequency	Percent	Percent Responses	
Logging into the student portal	(1)	2	9.52%		
Logging into D2L	(2)	4	19.05%		
Changing my password	(3)	2	9.52%		
Setting up my Johnson email on my smartphone	(4)	3	14.29%		
Getting campus alerts via text	(5)	2	9.52%		
Connecting to the Johnson College WiFi	(6)	1	4.76%		
Other	(7)	4	19.05%		
I have not needed help from IT	(8)	14	66.67%		



<sup>•</sup> Computers are outdated and they take forever to start up making them unreliable. Lectures specifically in the vet building, have been delayed because the computer would not load our class PowerPoint.



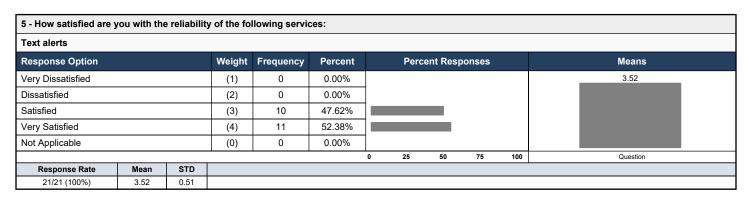




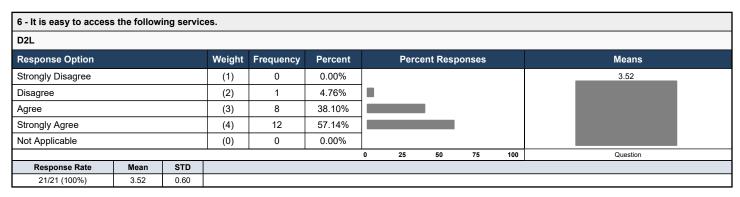
5 - How satisfied are	you man and	· · · · · · · · · · · · · · · · · · ·	0		,,,,,						
D2L											
Response Option			Weight	Frequency	Percent		Percent Responses				Means
Very Dissatisfied			(1)	0	0.00%						3.38
Dissatisfied			(2)	2	9.52%						
Satisfied			(3)	9	42.86%						
Very Satisfied			(4)	10	47.62%						
Not Applicable			(0)	0	0.00%						
			•			0	25	50	75	100	Question
Response Rate	Mean	STD									
21/21 (100%)	3.38	0.67									

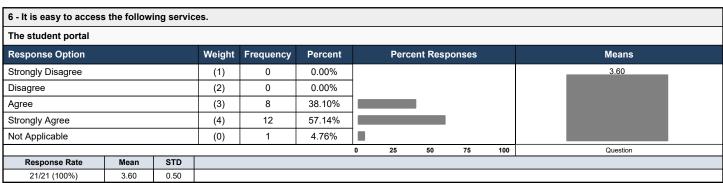
5 - How satisfied are you with the reliability of the following services:												
The student portal												
Response Option			Weight	Frequency	Percent		Per	cent R	espo	nses		Means
Very Dissatisfied			(1)	0	0.00%							3.40
Dissatisfied			(2)	1	4.76%							
Satisfied			(3)	10	47.62%							
Very Satisfied			(4)	9	42.86%							
Not Applicable			(0)	1	4.76%							
						0	25	50	1	75	100	Question
Response Rate	Mean	STD										
21/21 (100%)	3.40	0.60										

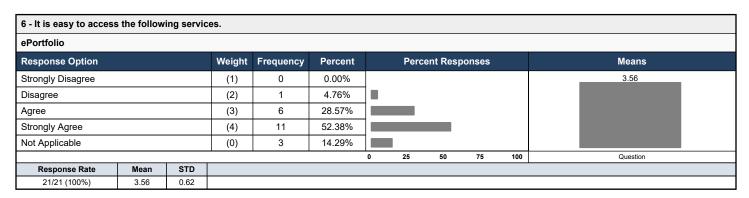
5 - How satisfied are	you with the	renabilit	y or the lo	llowing service	Jes.								
ePortfolio													
Response Option			Weight	Frequency	Percent		Perc	ent Resp	onses		Means		
Very Dissatisfied			(1)	0	0.00%						3.35		
Dissatisfied			(2)	1	4.76%								
Satisfied			(3)	9	42.86%								
Very Satisfied			(4)	7	33.33%								
Not Applicable			(0)	4	19.05%								
						0	25	50	75	100	Question		
Response Rate	Mean	STD	<u> </u>					<u> </u>		<u> </u>			
21/21 (100%)	3.35	0.61											

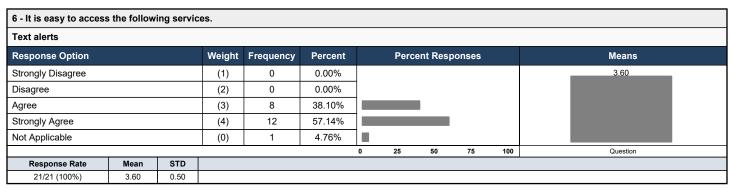


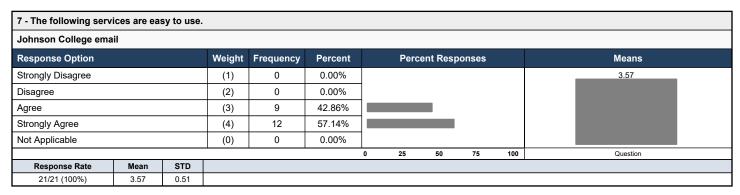
6 - It is easy to access the following services.											
Johnson College ema	ail										
Response Option			Weight	Frequency	Percent		Percent Responses				Means
Strongly Disagree			(1)	0	0.00%						3.57
Disagree			(2)	0	0.00%						
Agree			(3)	9	42.86%						
Strongly Agree			(4)	12	57.14%						
Not Applicable			(0)	0	0.00%						
						0	25	50	75	100	Question
Response Rate	Mean	STD									
21/21 (100%)	3.57	0.51									

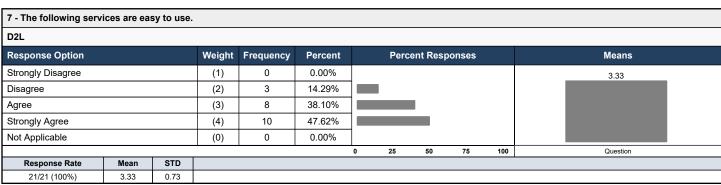


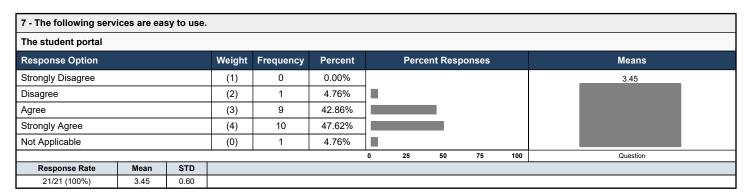


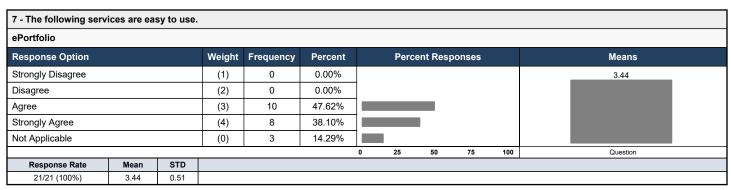


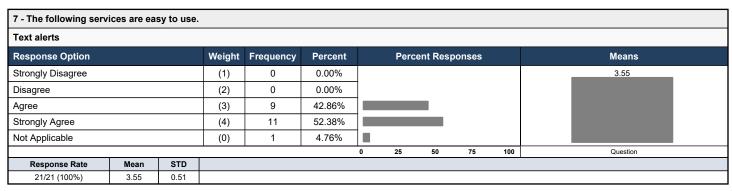












8 - Please provide a	8 - Please provide any additional comments you would like to share.								
Response Rate	2/21 (9.52%)								
Lab computers need so	Lab computers need some TLC most don't load in / freeze, or are super slow								
The D2L platform is ea	The D2L platform is easy to navigate and helpful for classwork.								

9 - What is your major?					
Response Option	Weight	Frequency	Percent	Percent Responses	Means
Advanced Manufacturing Technology	(1)	2	9.52%		
Architectural Drafting & Design	(2)	2	9.52%		
Automotive Technology	(3)	3	14.29%		
Biomedical Equipment Technology	(4)	0	0.00%		
Building & Property Maintenance	(5)	0	0.00%		
Carpentry & Cabinetmaking Technolog	y (6)	2	9.52%		
Computer Information Technology	(7)	0	0.00%		
Diesel Truck Technology	(8)	0	0.00%		
Diesel Preventative Maintenance Tech	nology (9)	0	0.00%		
Electrical Construction & Maintenance Technology	(10)	4	19.05%		8.86
Electronic Engineering Technology	(11)	0	0.00%		
Heating, Ventilation & Air Conditioning Technology	(12)	3	14.29%		
Heavy Equipment Technology	(13)	0	0.00%		
Logistics & Supply Chain Managemen	(14)	0	0.00%		
Physical Therapist Assistant	(15)	0	0.00%		
Radiologic Technology	(16)	3	14.29%		
Veterinary Technology	(17)	1	4.76%		
Welding Technology	(18)	1	4.76%		
Davis Data M	270			0 25 50 75	100 Question
	5.81				