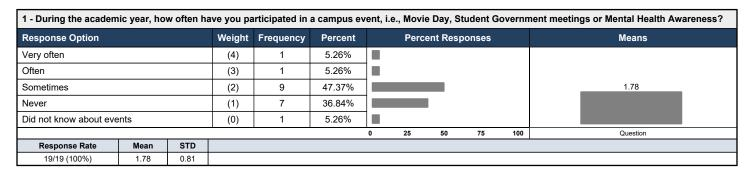
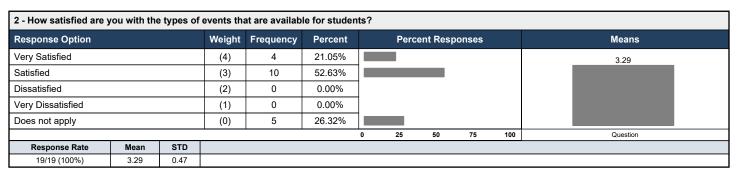
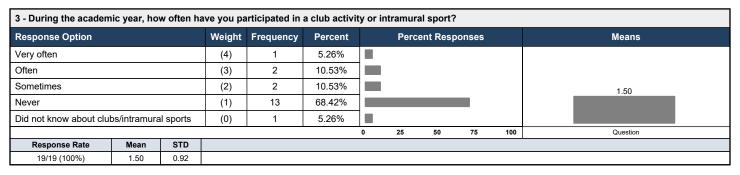
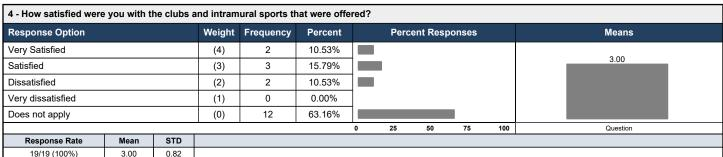
Johnson College


2023 Assessment Day - Student Engagement







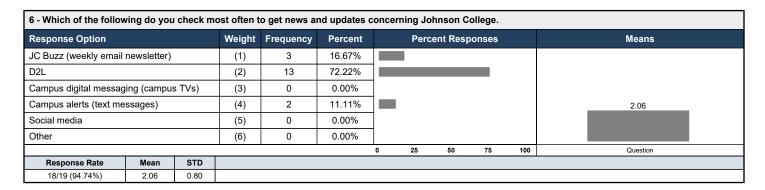




- · More use of the gym, for sports or physical activities
- more activities more involvement
- N/A
- The Radiography technology classes never got the opportunity to attend a lot of activities due to the scheduling and clinic conflict. I've made it a point to bring it to their attention but no action was made, I would have loved to attend events but could not risk missing a day of clinic for it
- A lot of the activities were scheduled when I was in a class, so I was not able to attend. It would be better if they were scheduled at different times.

Johnson College

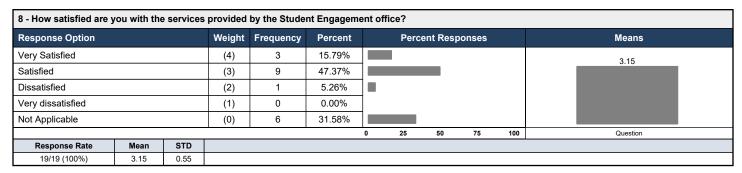
2023 Assessment Day - Student Engagement

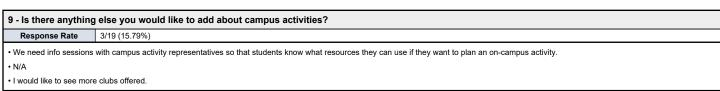




Response Rate 7/19 (36.84%)

- n/a
- I loved the chili cook off event because that was an activity that involved food. No disappointments so far.
- fall fest 2022 most satisfying
- N/A
- · Most satisfying: free food, free t-shirts, raffles, volunteer opportunities, getting extra credit for attending career fair Most disappointing: not enough breakfast days
- The most disappointing is that I can't, as a night student, be involved with on campus activities. With being a night student, I work throughout the day and get off of work right before my first class at 4. So, I cannot attend any of the campus activities because they all end at 2:30-3. This is upsetting because I want to be involved, but it isn't possible. It is only possible for day/full time students.
- I have not been to campus activities, the most disappointing thing is that they take place when I am in class.





Johnson College

2023 Assessment Day - Student Engagement

10 - What is your program?									
Response Option	Weight	Frequency	Percent		Perc	ent Res	onses		Means
Advanced Manufacturing Technology	(1)	3	15.79%						
Architectural Drafting & Design Technology	(2)	0	0.00%	1					
Automotive Technology	(3)	2	10.53%						
Biomedical Equipment Technology	(4)	0	0.00%						
Building and Property Maintenance	(5)	0	0.00%						
Carpentry & Cabinetmaking Technology	(6)	1	5.26%						
Civil Design Technology	(7)	0	0.00%						
Computer Information Technology	(8)	0	0.00%	1					
Diesel Truck Technology	(9)	0	0.00%	1					
Electrical Construction Technology	(10)	4	21.05%						
Electronic Engineering Technology	(11)	0	0.00%	1					
Heating Ventilation & Air Conditioning Technology	(12)	2	10.53%						
Heavy Equipment Technology	(13)	0	0.00%	1					10.84
Mechatronics Technology	(14)	0	0.00%	1					
Physical Therapist Assistant	(15)	0	0.00%	1					
Radiologic Technology	(16)	2	10.53%						
Veterinary Nursing	(17)	3	15.79%						
Welding Fabrication & Manufacturing Technology	(18)	0	0.00%]					
Building & Property Maintenance (Certificate)	(19)	0	0.00%						
Diesel Preventative Maintenance Technology (Certificate)	(20)	0	0.00%						
Industrial Technology (Certificate)	(21)	0	0.00%						
Welding Technology (Certificate)	(22)	2	10.53%						
RISE	(23)	0	0.00%						
	<u> </u>	· '		0	25	50	75	100	Question
Response Rate Mean STD 19/19 (100%) 10.84 6.91									

Response Option	Weight	Frequency	Percent	F	Percent R	esponses	Means	
Finding a steady job	(1)	5	26.32%					
Access to affordable housing/ability to pay rent	(2)	1	5.26%					
Access to reliable transportation	(3)	1	5.26%					
Access to affordable food choices	(4)	2	10.53%					
Access to healthy food choices	(5)	2	10.53%					
Opportunities for social interaction	(6)	4	21.05%					
I do not have any concerns for the summer months	(7)	12	63.16%					